Project Book

Workshop #4 – 06th November 2018 Leinfelden-Echterdingen

OpenADx Workshop #4 - Participants

- > 63 participants on the list
 - > 13 from Bosch
 - > 5 from ETAS
- 29 companies (incl. Bosch and ETAS)
- Countries
 - Germany, UK, France,
 Italy, Finland, Netherlands,
 Austria

- > 3DS / Dassault Systemes
- > AUDI
- > AVL
- > Bosch
- > Continental
- › Digitalwerk
- > Eclipse Foundation
- > ETAS
- > Fraunhofer IOSB
- > Hella Aglaia
- > IBM
- > IPG Automotive
- > itemis
- Linaro

- > Mathworks
- > Microsoft
- > nttdata
- > Prostep
- > Red Hat
- > Renesas
- > Siemens Industry Software
- > Silexica
- > Streetscooter
- > Tesis
- > TU Lübeck
- University of Oulu
- > Valeo
- > Vector
- > ZF Friedrichshafen

OpenADx Workshop #4 - Participants

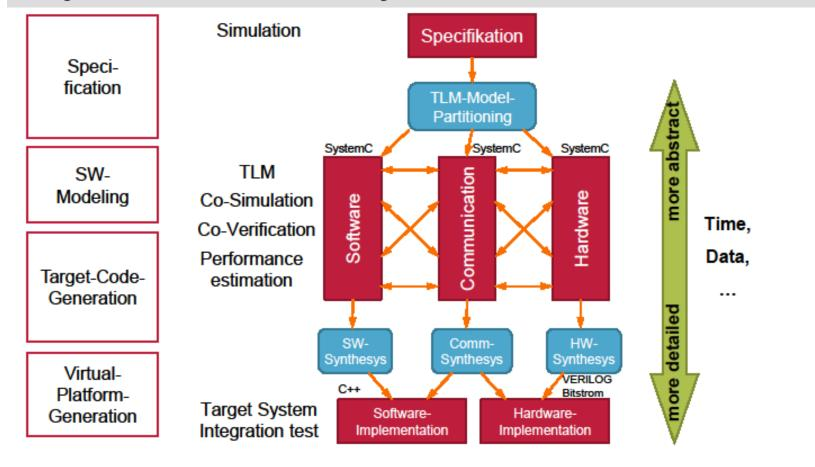


Open Source Hardware – Simulation with Virtual Hardware University of Lübeck – Jan Haase

Realization of Virtual System-Platforms with Electronic-System-Level Design Methodology (ESL)

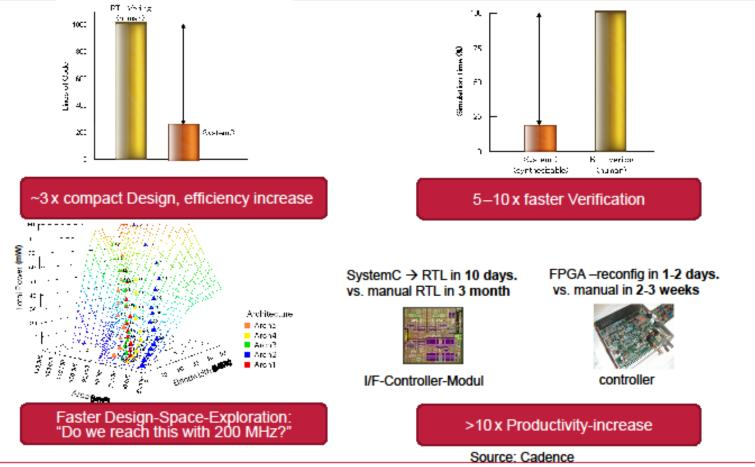
- ESL is a standard that is based on SystemC/TLM (IEEE 1666-2005) (C/C++ based) for fast Hardware-Simulation.
- HW und SW are developed in a single language (C++) instead of C/C++/Java and Verilog.
- ESL is based on the simplified modeling of HW/SW-Systems from a communication perspective (TLM: Transaction-Level Modeling).
- A System-Modeling on Transaction Level (TLM), delivers a speedup of the HW/SW-System Simulator by a factor of of 1000-10000. This enables virtual prototyping on a workstation without real hardware ("Executable Spec").
- A System-Modeling on Transaction-Level (TLM), is possible on 3 levels of detail that can also be mixed (mixed-mode simulation) for verification and validation purposes
 - LT (loosely timed): Abstract model for fast software verification,
 - AT (approximately timed): 90% Cycle-true, 90% speed
 - CT (cycle-true): Fully detailed hardware model
- The high Abstraction level together with the high simulation speed enables prototyping and design space exploration of complex hardware/software systems such as ECUs.

System-Realization with SystemC and TLM



Page 15

TLM-based Module-Design accelerates Time-To-Market



Page 16

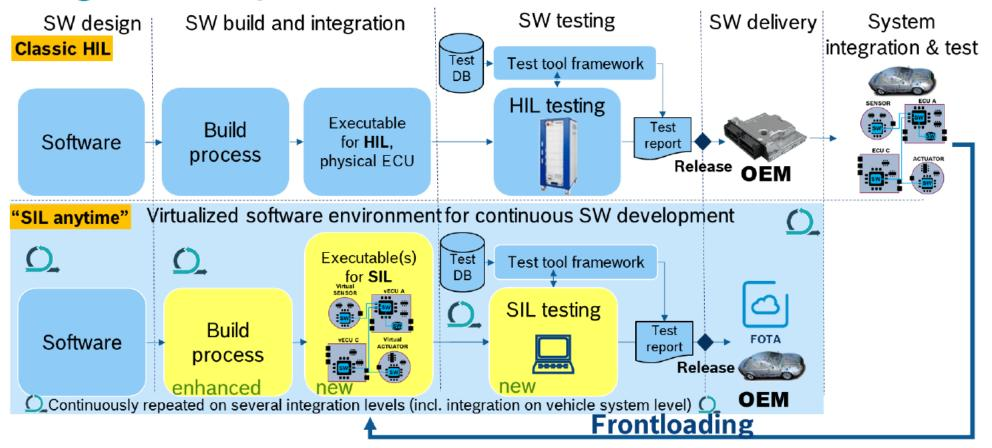
Open Source Hardware – Simulation with Virtual Hardware

- > About the presentation
 - > Approaches of hardware/software codesign, particularly on SystemC/TLM.
- > How does it fit with OpenADx?
 - > It would fit to OpenADx since it is another way to cope with problems at simulator-coupling -- by avoiding it.
- > What would you like to do with the OpenADx community, respectively how can the community help you?
 - > We (Prof. Berekovic and Prof. Haase) are open for collaboration. Possibly by representing the academic point of view.
- > Contact: andreas.riexinger@de.bosch.com (I will connect you then)

Software in the loop (SiL) – SiL Framework Bosch – Thomas Huber

SIL standardization - the world driven by SIL

SIL: Target "SIL anytime"



SIL will be the continuous testing environment for the automotive industry



SIL standardization – the world driven by SIL

The need for standardization



- SIL components need to be compatible and therefore standardized, because
 - Functions being distributed across several nodes and domains need to be verified early in SIL environments (-> several vECUs to be combined in one SIL setup)

X-domain compatibility

 SIL components in projects are coming from different companies
 (e.g. OEMs / TIER1s / tool provider)

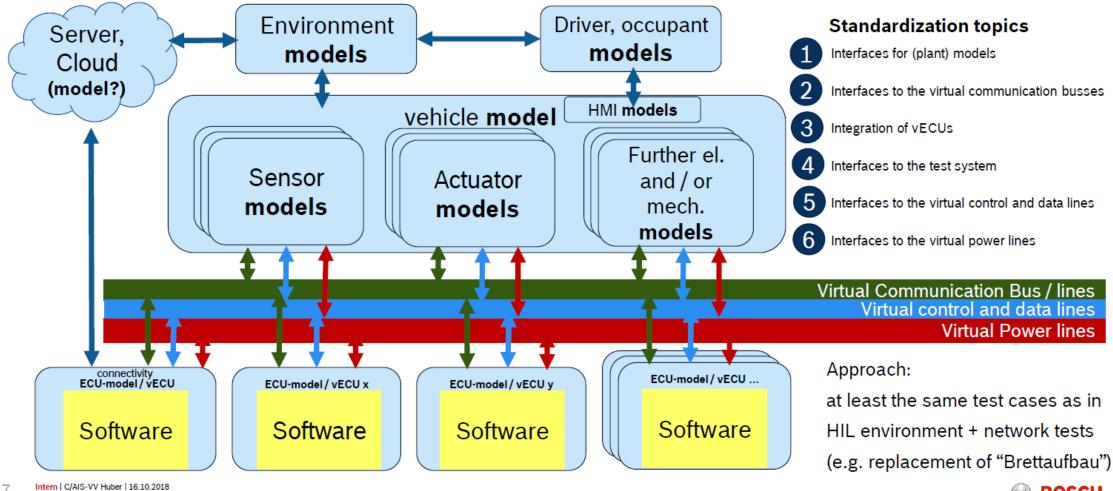
X-company compatibility

 Components need to be runnable in different execution platforms (e.g. PC, server, cloud)

X-platform compatibility



SIL standardization – the world driven by SIL Examples for topics of the required SIL standardization





SILC ROAD specification

· **①**

SIL standardization – the world driven by SIL BOSCH SILC ROAD spec

* SILC = SW in the Loop Common Requirements

Approach for the specification

- Develop, implement and use the open SILC ROAD architecture
- Bosch specification document serves for discussions with
 - OEMs,
 - · tool providers and
 - other 3rd parties
- Agile x-divisional and x-company working structure
- Existing standards are used (e.g. FMI/FMU, ASAM XiL, XCP)

Contents SILC ROAD specification

- Use cases
- SIL properties and architecture
- Requirements for
 - Network virtualization
 - Virtual power lines
 - Virtual control and data lines
 - SIL tool framework
 - Plant models
 - Virtual ECUs
 - Reference implementation
 - Process framework



BOSCH SILC ROAD spec focusses on standards (not on specific implementations)



Presentation title

- > About the presentation
 - > SiL is about software tests and software verification in an virtual environment
- > How does it fit with OpenADx?
 - > The SILC ROAD specification can be the basis for an industry-wide SIL specification, standardized SIL tools and process frameworks, for reference implementations and standardized SIL-capable products and OpenADx supports SiL.
- > What would you like to do with the OpenADx community, respectively how can the community help you?
 - > Discussions about the SILC ROAD already started, be part of it!
- > Contact: andreas.riexinger@de.bosch.com (I will connect you then)


Cloe - Closed Loop Automated Driving Simulation Environment Bosch – Thomas Grosser

OpenADx – Simulation Middleware – Cloe

Closed loop simulation environment for functional SW tests on system level ...

- > ... as a development tool:
 - Interactive or scripted workstation simulation
 - Code debugging
 - > Automated tests on build server
- > ... as part of the V&V strategy ...
 - ...by supplementing real world testing with a scaling simulation framework





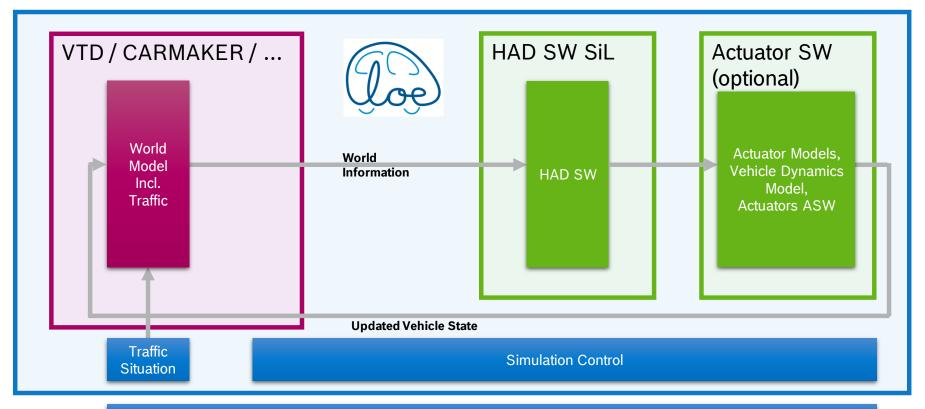


Product: Cloe (Closed Loop Automated Driving Simulation Environment)

Vision: Modular simulation framework

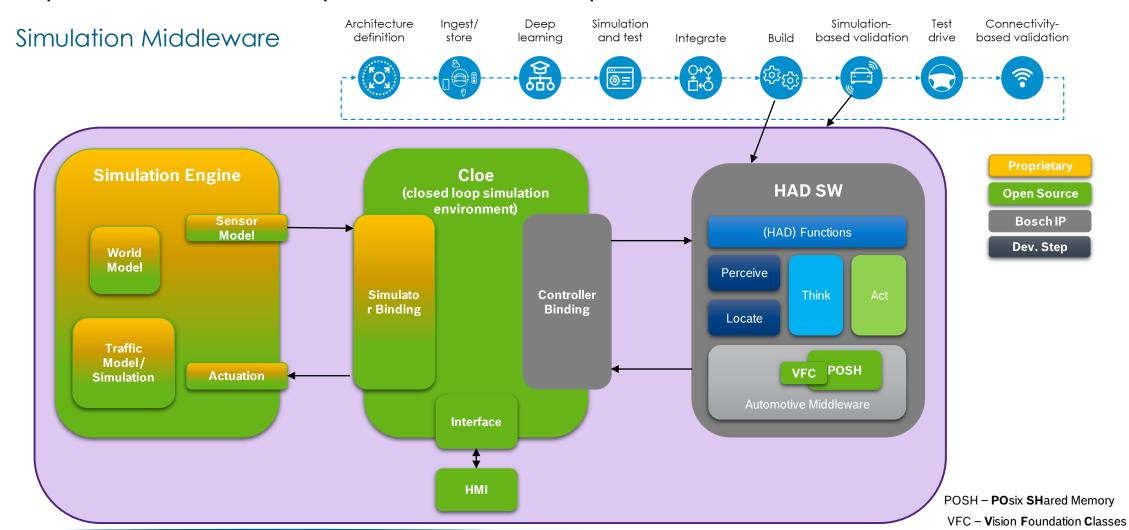
- Support for multiple simulation tools
 - Vires Virtual Test Drive
 - > IPG CarMaker
 - > Possibly more in the future
- Support for multiple AD software architectures
- Generalized interfaces for fault injection, ground truth and KPI extraction

OpenADx – Simulation Middleware – Cloe



Deployment, Integration into Continuous Integration and Testing, Cluster Upscaling (→ Docker)

OpenADx Workshop #4 – What we plan ...



OpenADx – Simulation Middleware – Cloe

- > We are using and developing Cloe internally and we are on the way to open source Cloe!
- > Is Cloe interesting for you and will solve one of your problems?
- > Do you want to join to improve Cloe? We will continue our work on Cloe anyway.
- > Do you miss something?

OpenADx "Autonomous Driving Simulation"
Renesas – Mark Walton

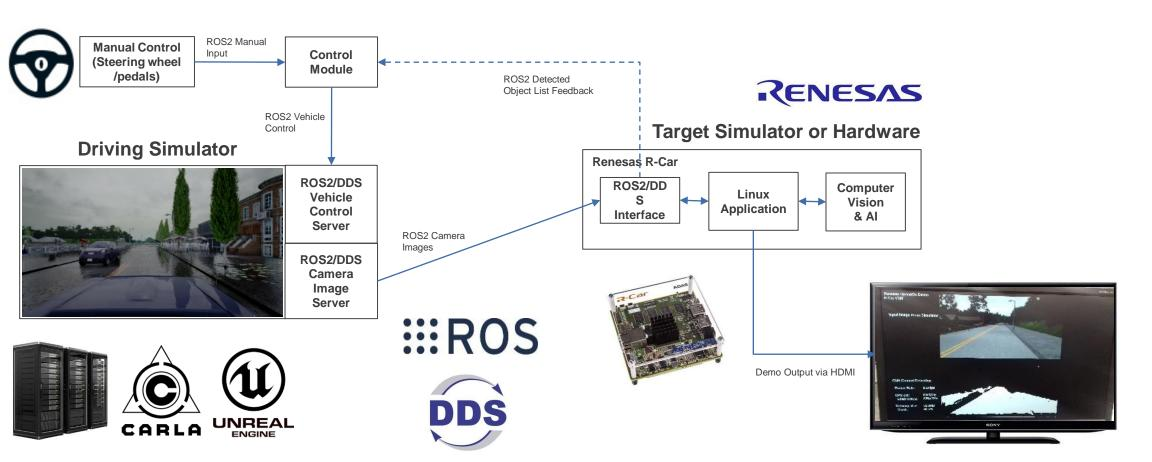
WHERE DOES RENESAS FIT IN?

- Renesas R-Car is aimed at providing SoCs (system on chips) for ADAS and AD systems.
 - The V device family is for vision processing e.g. V3M or V3H.
- We need a reproducible test environment for this Renesas IP development.
 - E.g. Convolution Neural Networks (CNN) or Shader IP.
- Simulators then provide a useful source of test data for this IP development.
- OpenADx would then allow easy connection of a simulator and the IP under test.
 - Customers can test their actual software within a wider test environment.
- Continuous integration test systems can be built on this technology.
 - Cost effective way to provide regression testing.

OpenADx facilitates this easy connection of different simulation environments to Renesas IP

R-Car OpenADx Demo





OPENADX COMPONENT SUBSTITUTION

- OpenADx has shown its benefit by allowing ROS2 compliant components to be easily interchanged.
- In this case,

© 2018 Renesas Electronics Corporation. All rights reserved

• The demo simulator was easily changed, substituting CARLA with AirSim.

• The R-Car IMP-X5 virtual platform could be easily replaced with R-Car target

hardware.

 Looped back AirSim image after IMP-X5 simulator annotates it with a white frame.



OpenADx "Autonomous Driving Simulation"

- About the presentation
 - > Demonstration of applying OpenADx to a Renesas software platform.
- > How does it fit with OpenADx?
 - > Instead of designing a monolithic test system we used the OpenADx concept to split the software into interchangeable modules.
- > What would you like to do with the OpenADx community, respectively how can the community help you?
 - > From a technical point of view we are seeing issues with scaling the system, which the community may be able offer help with. From a project point of view we are interested in how the OpenADx platform could become part of the Eclipse Foundation.
- > Contact:
 - > Paul Bell paul.bell@renesas.com

Cross Domain Tool Coupling in the area of Simulation – Use Case @ Bosch Bosch – Martin Johannaber, Uwe Wilbrand

Cross Domain Tool Coupling in the area of Simulation – Use Case @ Bosch

> Presentation not released for external. Sorry!

Cross Domain Tool Coupling in the area of Simulation – Use Case @ Bosch

- > About the presentation
 - > Coupling of an OpenSource Traffic Simulation to a proprietary xDomain Simulation environment
- > How does it fit with OpenADx?
 - > Key issue is missing standardization of data format (e.g. road format in more than one tool) and interfaces to open source traffic simulation
- > What would you like to do with the OpenADx community, respectively how can the community help you?
 - Operative work to support standardization efforts (e.g. OpenDrive and OpenScenario inside the ASAM consortium)
- > Contact:
 - > Uwe Wilbrand

AD and Collaboration for Labeling Microsoft – Markus Loosen

Autonomous Driving and Labeling

 The road to L4/L5 involve collecting billions of miles of driving data from the real world and simulated world

 However the data is only useful if it has been labeled for Ground Truth

 The quality of Ground Truth impacts both the training and validation of the AI algorithms

Generating Ground Truth with Labeling



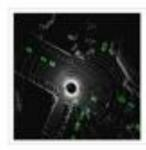
Semantic Segmentation

Each Pixel of the image is assigned a category



Object Detection and Classification

Bounding box drawn around each object of interest



3D Point Cloud Labeling

Objects of interest as assigned a category in 3D LIDAR point cloud "Ground truth" is the accuracy of the training set's classification for supervised learning techniques


Currently done manually

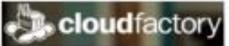
Longer term – auto labelling

Partners provide

- Results based managed service contracts
- · Trained workforce, on demand
- Mature labeling tools











Ground Truth is one of the most critical elements of Machine Learning for Training and Validation

Our Proposal

Work with OEMs and Tier 1's to define a standard schema for Labeling while also allowing for customization

Three tiers of information included in the label

- Tier 1: System info: Acquisition equipment info, System info
 - This information is static and does not change. It can be defined once per image folder and not needed per image
- Tier 2: Common Labels
 - This contains the labels for objects and obstacles defined as 2D bounding boxes, polygons, lanes etc
- 3. Tier 3: Custom Labels/modifier
 - This enable any customizations needed to make the labels relevant for a region or a specific customer or to extend the labels

Presentation title

- > About the presentation
 - > Currently, there are no industry standards for object classes, no standards for hierarchy of class/subclass defined, no standards defined for lane curvature, lane markings
- What would you like to do with the OpenADx community, respectively how can the community help you?
 - > Work with OEMs and Tier1sto define a standard schema for labeling while also allowing for customization
- Contact: <u>andreas.riexinger@de.bosch.com</u> (I will connect you then)

Co Simulation - Challenges in the continuous vehicle development process AVL – Günter Lang





Dr. Josef Zehetner, Günter Lang

vehicle development process



Motivation


Why we use co-simulation?


- Modular design approach
- Development departments provide component models

- Integration of virtual / real components via co-simulation
- Multi-tool and multi-rate support

...modular approach ensuring system maturity assessment at any point of time













AVL Integrated and Open Development Platform

Models, Execution, Data, Automation, Process

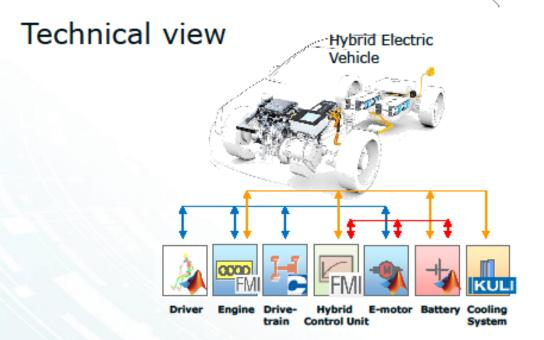
Consistent Models

Same Test Procedures Seamless Data Management Efficient and Effective Methods

Connected Existing tools

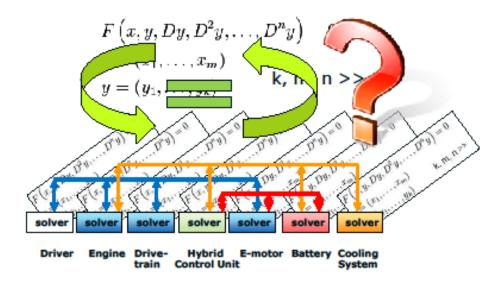


Challenges for Co-Simulation



- Multi-domain development
- Multi-tool approach
- Multi-vendor
- Dynamic coupling
- Virtual prototype representation


Mathematical view



- Multi-method
- Multi-solver
- Multi-rate
- Dynamic coupling
- ➤ Coupling error

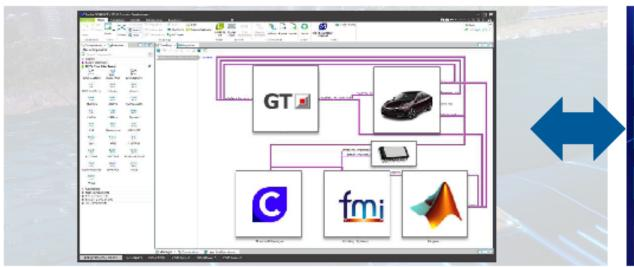
Model.CONNECTTM COUPLING ERROR REDUCTION













Neutral and open model integration and co-simulation platform, opening the door from simulation to testbed.



Tools specific interfaces (25+ software vendors) and interface standards (FMI)

Co Simulation - Challenges in the continuous vehicle development process

- About the presentation
 - > Co-Simulation is more than purely exchanging data. One has to consider Co-Simulation setup to avoid coupling errors or model instabilities, and always check the results which might be difficult when running millions of test kilometers.
- > How does it fit with OpenADx?
 - As we have seen simulation models and/or hardware from different providers has to be connected to build a virtual prototype. To make these tools seamlessly work together a middleware approach is a good solution.
- > What would you like to do with the OpenADx community, respectively how can the community help you?
 - AVL is contributing to existing related standards FMI, DCP, OSI (Open Simulation Interface), OpenScenario, ... and wants to understand relation to OpenADx.
 Additionally we build up virtual prototypes for ADAS/AD development to learn how well AVL's middleware solution can help improving AD development on different platforms like MIL, SIL, HIL and want to get input from the community regarding required tool interfaces etc.
- > Contact:
 - › Aakash.Sehgal@avl.com
 - > Josef.Zehetner@avl.com
 - › Guenter.Lang@avl.com

Kubernetes and serverless technologies for high-performance Applications Red Hat – Michael Hausenblas

Kubernetes and serverless technologies for high-performance Applications

> https://speakerdeck.com/mhausenblas/kubernetes-and-serverless-technologies-for-high-performance-applications

Kubernetes and serverless technologies for high-performance Applications

- > About the presentation
 - Motivating and explaining the usage and use cases for containerized services and serverless frameworks based on Kubernetes.
- > How does it fit with OpenADx?
 - > The discussed technologies are mainly relevant for Sensor Data Processing and VUT areas.
- What would you like to do with the OpenADx community, respectively how can the community help you?
 - I'd like to stay in the loop concerning the developments and mentor others who plan to use Kubernetes and/or serverless technologies.
- > Contact:
 - Michael Hausenblas
 - > mhausenb@redhat.com

Title will follow! (ADTF)

Digitalwerk – Tobias Schmid



The Solution



Collaborate in development



Populate technologies



Integrate existing solutions





- Multiple input and output streams
- Time synchronicity
- Deterministic processing



- Extensible toolset
- Use case oriented tools



- Open interfaces and SDK
- Open documentation
- Automation via shell/JSON-RPC



- Recording/playback of multiple streams
- Conversion to/from different formats
- Extraction/injection of streams



- Open file format
- Open source library for access



ADTF



- Connectivity to in-vehicle communication
- In-vehicle calibration and measurement



- Visualization of data samples in streams
- Open SDK for custom visualizations
- 2D/3D scene visualization



- Distibuted Simulation
- Time Synchronicity
- Open SDK → FEP

Title will follow!

- > About the presentation
 - > It's about collaboration, populate technologies and integrate existing solutions
- > How does it fit with OpenADx?
 - ADTF is becoming more and more open
- Contact: <u>andreas.riexinger@de.bosch.com</u> (I will connect you then)